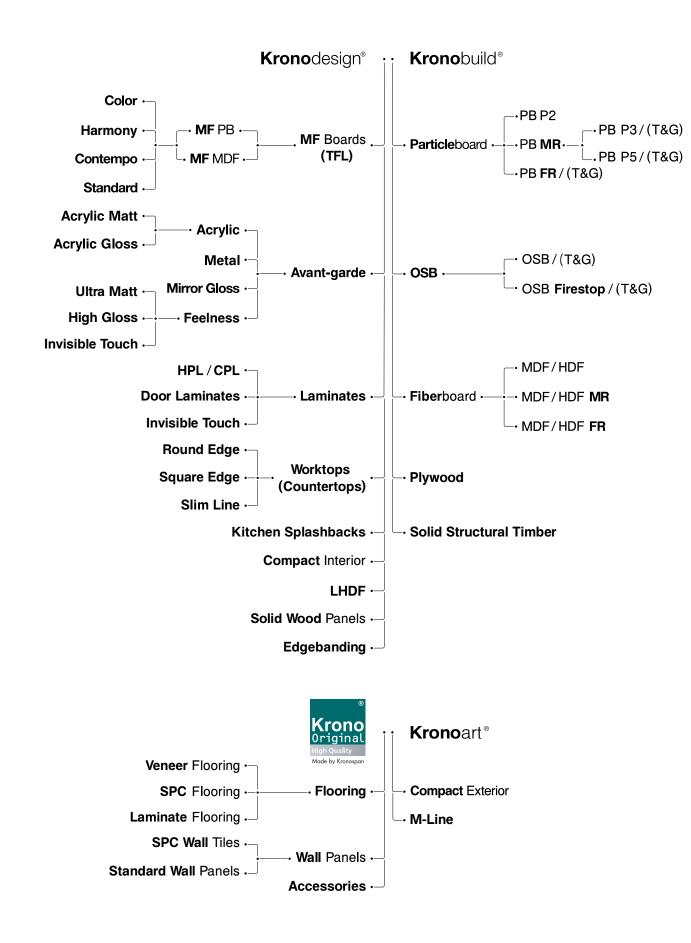
Kronodesign[®] A World of Design Possibilities™

PRODUCTS DESIGNED TO INSPIRE





The new Kronodesign[®] Global Collection carries a great legacy. A legacy of beauty and harmony. A legacy of woodgrain, stone and color designs that promise to not only be both modern and on-trend, but also capable of enduring the test of time. The Kronodesign[®] Global Collection boldly paves its way into furniture and interior design by making hundreds of decors available for designers and architects across the globe, delivering a whole new world of unlimited design possibilities.

will never stop.



Setting the Bar	2
Products	8
Coordinated Solution	28
Textures	30
Designs	34



Color Matches

48

Kronodesign[®] A World of Design **Possibilities**[™]

Our world inevitably affects our design search. With the aspiration for a fresher and brighter future, our design journey continues. The human desire to live a comfortable life pushes for new design solutions and our drive to deliver those designs



Enhanced product and decor range

Kronodesign[®] is one of the widest ranges for interior and furniture solutions. Sustainable and trend-forward surfaces and decors for unlimited design freedom.



Express stock range and secure supply

Kronospan strives to offer an unbeatable service. We deliver our products safely and cost-effectively. We understand our market and we provide a reliable global network of representatives and distributors with just-in-time product supply.



Own exclusive designs

Driven by what's new in the areas of architecture, design and art, our network of experts in major global markets identify and interpret the latest global worldwide trends. We work out what's hot and what's up and coming, and the result is reflected in a range of colors, patterns, innovative materials, and surfaces designed to really engage and stimulate the senses. The collection includes IP-patented designs that are only available to Kronospan customers, and developed from scratch by our designers. Their distinctive mark is the letter "K" which you will find in the beginning of the decor number.

Coo solu Our pro coordir

Coordinated solution

Our products will work together to ensure a unique and coordinated identity for your design project. Although we develop our designs exclusively, we always ensure that our products are complementary. Whatever the project – whether it's planning, designing or furnishing – our products all work well together.



Globally unified decor range

We coordinate a colossal multinational logistics operation to ensure that the new collection is attractive, that the service is also second to none, and that each design is always available worldwide.



Sustainable manufacturing

Environmentally friendly principles are central to our daily processes and practices. Wood is the predominant raw material in our products, so sustainability is right at the heart of everything we do.

We continually improve our environmental performance in the production of our products and always opt for international certification and environmental management systems. Kronospan produces CO₂-negative boards by collecting wood responsibly, recycling and reusing the materials and practicing sustainable forestry. Solid and reliable construction and healthy living with Kronospan wood-based materials are an integral part of our social and ecologically-responsible business strategy.



WORKTOPS ROUND EDGE MF BOARDS

MF BOARDS

| SPC | FLOORING

MF BOARDS

11

WORKTOPS SLIM LINE





PROJECT SOLUTIONS THAT WORK

PRODUCTS



Melamine Faced Particleboard (MF PB | TFL)

MF PB | TFL is an essential material in the furniture and interior design industries. Made from particleboard covered with decorative melamine paper, it's the most widely used material for modern furniture. Available in various finishes, including gloss, matt, lightly textured and wood grain.

Application



Features









EASY TO

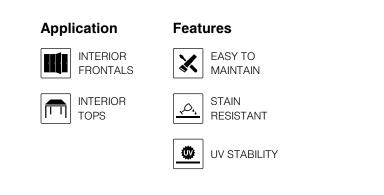
MAINTAIN



In addition, we offer different MF PB Boards with improved moisture resistance and fire retardant properties for special applications.

Melamine Faced Fiberboard (MF MDF | TFL)

Formed by covering an MDF core with decorative paper, our Melamine Faced MDF | TFL is suitable for high-quality furniture and interior design projects. The core of the material is composed of wood fibers, giving a high density and stability, which makes it excellent for processing. It is available in various thicknesses, designs and decorative finishes on one or both sides.







For special applications we also offer moisture resistant and fire retardant MF MDF.




Acrylic Matt Boards

Acrylic Matt Boards are premium decorative boards with a delicate, subtle acrylic surface and an elegant appearance. Specially developed for use in furniture components, interior design, retail and commercial applications, giving a smooth finish that is soft to the touch.

They are based on Kronospan's premium MDF material, covered with matt acrylic on the front side of the board.





The Boards have excellent impact strength, scrub resistance, high UV stability and improved anti-fingerprint properties.





Acrylic Gloss Boards

Used in luxury furniture components, kitchen frontals, interior design and commercial spaces, Acrylic Gloss Boards offer exceptionally high gloss levels and improved scrub resistance.

They are based on Kronospan's premium MDF material, covered with gloss acrylic on the front.




Features



GLOSS SURFACE









Supplied with a PE foil to protect the surface, Acrylic Gloss Boards have excellent chemical resistance and high UV stability.

Mirror Gloss Boards

Mirror Gloss Boards are used in home and office furniture, luxury kitchens and retail spaces. They are produced using cutting-edge lamination technology to create a surface with an unsurpassed gloss finish.

A high quality decorative melamine film is pressed onto a MDF substrate with a fine-sanded surface to create a product that captures and reflects the surrounding light.





The range features scratch resistant, light and colorfast unicolored decors.





Metal Boards

Strong, durable and versatile, Aluminium MDF Boards help to create individual and appealing interior design projects. Ideal for vertical furniture elements, their scratch resistant surface guarantees long lasting good looks. The boards are produced from high quality MDF substrate laminated with real aluminium with a scrub resistant coating and covered with protective foil.





on Features

INTERIOR FRONTALS











PET Laminated MDF

PET Laminated MDF is a high quality MDF board covered with matt or gloss PET foil. The decor range includes our top-selling uni colors and it is 100% coordinated with the Kronodesign[®] collection. The front and reverse sides of the boards are produced in the same color. The hot melt Polyurethane adhesive technology guarantees excellent bonding and ensures flat surface with moisture protection.







Application




₩ UV STABILITY

Features







HPL Bonded MDF

HPL Bonded MDF is a composite moisture resistant MDF board covered with a HPL sheet. The top surface features a velvety texture and a luxurious soft-touch tactile effect. It has an anti-fingerprint finish (AF) and the bond is secured by hot melt Polyurethane adhesive technology. The front and back sides of the boards are produced in the same color.



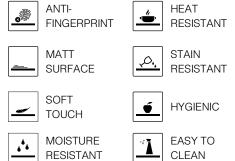
Application

INTERIOR H FRONTALS


INTERIOR

TOPS

Features







Worktops Round Edge

We offer a wide variety of worktop designs that have been carefully matched with the most appropriate profile to enhance the look of your kitchen, work or commercial area. Our Round Edge Worktops are based on raw particleboard covered with a decorative HPL laminate making them ideal for counters in kitchens, offices and shops. They also feature a special High Density Fibreboard strip which strengthens the front edge of the worktop. This technical innovation enhances the quality of the profile and increases the impact resistance of the board. There is a special silicone strip underneath the profiled edge along the entire worktop length, forming a drip barrier and keeping out water.

é

EASY TO

HYGIENIC

CLEAN

Application



ANTIBACTERIAL Ŵ SURFACE HEAT RESISTANT

, *P*.,

STAIN

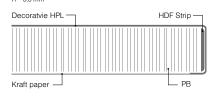
RESISTANT

Features

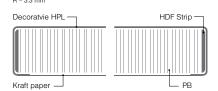


They can be supplied with a slightly rounded 3.3 mm radius U-shape profile, and are also available with a double-sided U-shape profile, ideal for breakfast bars and centrepiece kitchen islands.

Profile U R = 3.3 mr



Profile U-U







Worktops Square Edge

This is the modern version of a worktop and features a straight edge and an edgebanding that gives a sturdy, square look. The simple, cleaner lines make these worktops perfect for any contemporary or minimalist kitchen design.

Application Features



KITCHEN





ANTIBACTERIAL

RESISTANT STAIN



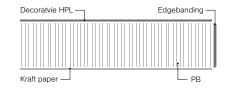
EASY TO

HYGIENIC

CLEAN

1

Ť









Worktops Slim Line

Slim Line worktops are 12 mm compact boards for horizontal use with a monochrome core, ideal for high-end furniture and interior design.

They have improved resistance to abrasion and moisture, function well and look good.

Application

cation

Features

Ŵ

-

**



ANTIBACTERIAL STAIN SURFACE STANT HEAT RESISTANT MPACT RESISTANT WATER RESISTANT IMPACT HYGIENIC



They don't need additional edging or surface finish processing, so they're perfect for bespoke kitchen, office or work surfaces.

Kitchen Splashbacks

Coordinated Splashbacks provide the finishing touch to worktops in kitchens, offices or work areas.

Connecting the worktop with the upper cupboard line in the kitchen, they protect the walls behind the work surface and add an extra decorative touch. Splashbacks are made for vertical use, from decorative HPL pressed onto particleboard, and perfectly match the worktop design.







Compact Interior

Compact Boards are high-pressure structural laminates consisting of multiple core layers with a decorative resin-impregnated paper.

Their durability, structural strength and moisture resistance make them ideal for interior and commercial applications subject to high impact and moisture, as well as for use in heavy duty areas.

Application

INTERIOR



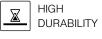
ANTIBACTERIAL ***** SURFACE

Features



WATER ** RESISTANT



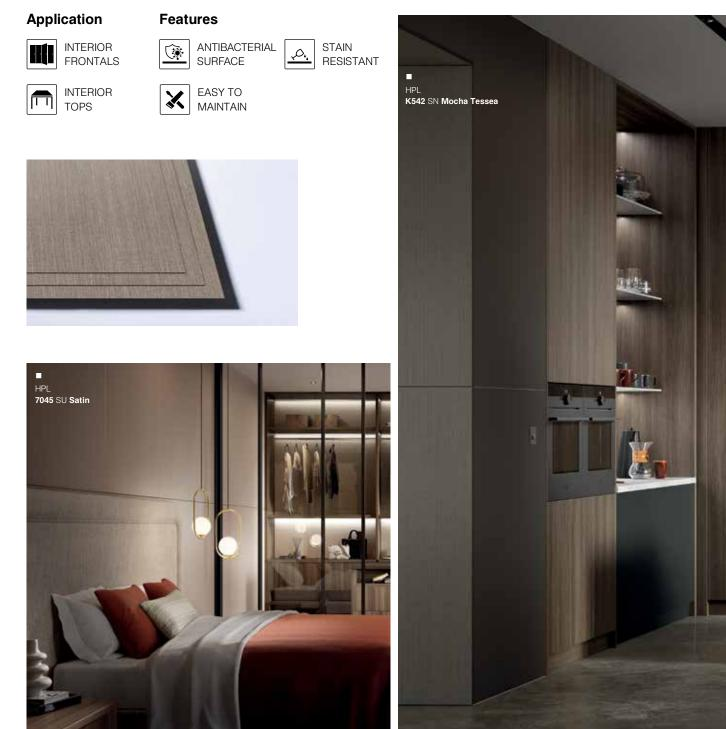




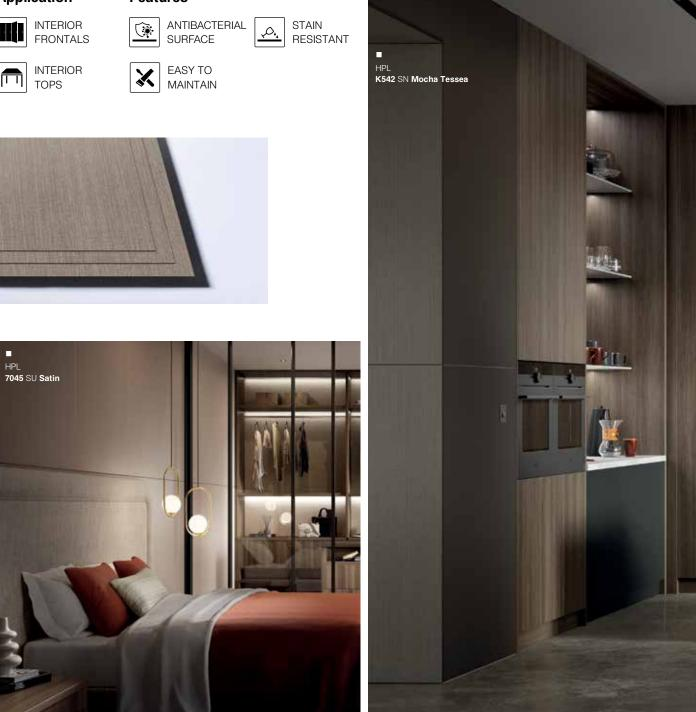
HPL/CPL

High Pressure Laminate (HPL) is the perfect material for surfaces that require enhanced durability and impact resistance. Produced by pressing multiple core layers, it is hardwearing, durable and hygienic.

Our HPL is suitable for covering vertical surfaces such as doors and wall panels, and for horizontal surfaces like kitchen worktops and retail counters.







It can be bonded to different wood-based substrates, offering countless design and application options for a wide variety of interiors. The HPL range is harmonized with our melamine faced boards, gloss and matt products and worktops, to give a complementary product portfolio.

Door Laminates

.....

 \searrow

IMPACT

RESISTANT

High Pressure Laminates with inherent properties that make them ideal for functional, high-traffic applications. One standard format perfect for a door.

Application



Features ANTIBACTERIAL STAIN RESISTANT SURFACE SCRATCH FLAT BONDING RESISTANT WATER Í HYGIENIC RESISTANT





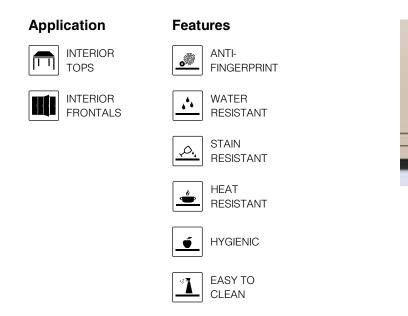
EASY TO


CLEAN



HPL Invisible Touch

The special overlay film with a highly functional anti-fingerprint coating is responsible for the great optics, haptics and functionality of the HPL Invisible Touch. The surface has a premium look thanks to its velvety matt finish, low light reflectivity and a pleasant soft to the touch feel.







Lacquered High Density Fiberboard (LHDF)


This High Density Fiberboard coated with water-based and UV resistant lacquers is suitable for applications such as drawer bases, interior doors, advertising boards and more.

Lacquered HDF is easy to clean and is resistant to chemical substances and mechanical impact.



Edgebanding

If you're going for a unified look in your interior design, choose from our range of edgebanding in standard thicknesses and widths. A thermoplastic product used for finishing the profiles of laminated wood-based panels, it's both decorative and protective.





We've worked closely with manufacturers of complementary products to ensure the range is perfectly matched for color and texture with our gloss, matt, aluminium and melamine faced boards, giving them an attractive, durable finish.



Hranipex



We worked closely with renowned manufacturers to create a range of surface foils and lightweight panels that complement the innovative designs in our Kronodesign[®] Global Collection, providing countless possibilities for furniture and interior design.

Finish Foil

Finish foils are paper layers with a lacquer-coated surface, mainly used for coating wood-based panels.

SURTECO



Wrapping Foil

Wrapping foil is perfect for wrapping profiles like 5 piece door components.

SURTECO



2D and 3D Foil

2D and 3D thermoplastic foils are special films suitable for various processing technologies such as profile wrapping, flat lamination, 3D lamination and folding. The surface is coated with a highly durable lacquer that provides excellent scratch, mark and stain resistance.







BD Foil K516 SU Toffee

Lightweight Panel

Crafted from natural renewable sources, this high-performance board stands out with its patented basic sandwich structure. The top and bottom layers consist of individual wood materials, while a wood fiber fleece in a wave shape sits in the middle, providing exceptional stability through its interconnected construction.

PYRUS PANELS

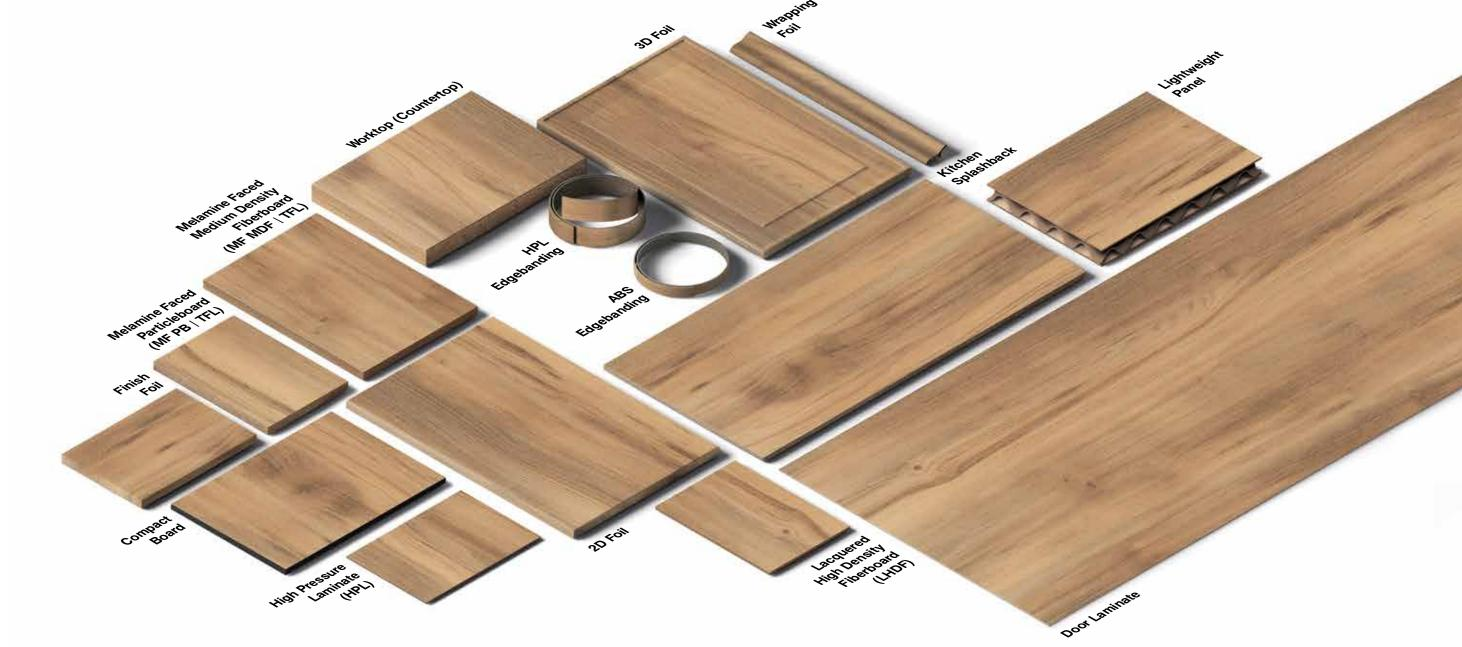






Coordinated **Solution**

Discover the whole range of products, working together to ensure a unique and coordinated identity for your design project. By teaming up with specialists we have already done the hard work for you - delivering the total package of materials for a complete and coordinated interior.



Authorized partners:

Edgebanding

PROADEC

^CREHAU

SURTECO GROUP







SURTECO

ftece



SURTECO

Lightweight Panel

PYRUS PANELS



Finish Foil

impress

2D/3D Foil

Featured decor: K535 Gold Baroque Oak

TEXTURES

Texture provides a sophisticated visual and tactile experience, adding value to your final product, making sure it looks and feels great.


Matt



AF Authentic Fine Velvety texture with a luxurious soft-touch tactile effect and an anti-fingerprint finish.

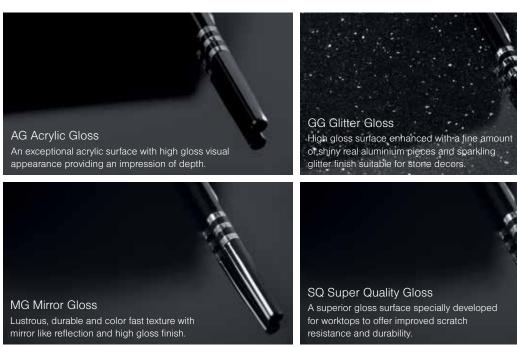


AM Acrylic Matt Fine and subtle matt finish, offering a warmer, velvety touch and reducing fingerprint marks.



SU Super Matt Texture combining matt effect with smooth, high-grade optics for a resplendent appearance.

Gloss





Synchronized Embossing



Deep



Porous



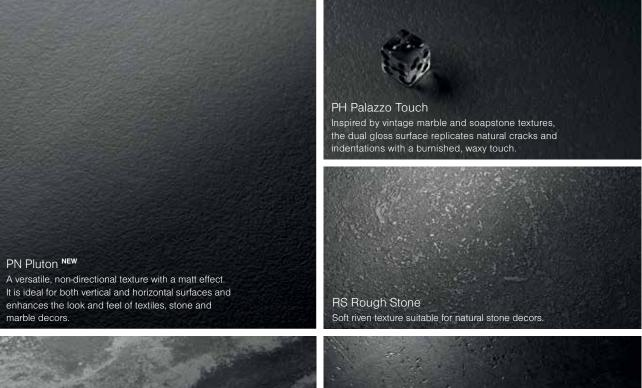
this texture gives a silky matte finish exposing the subtle gloss of the wood grain pores.



Grainy



Rough

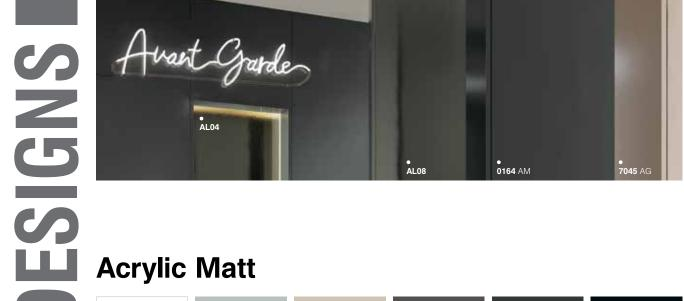





UE Used Effect



A burnished surface finish, that give an extra degree of patina to stone and metal decors.






Acrylic Gloss



Mirror Gloss



Metal



Color

8681 SU Brilliant White	0110 SM White	0101 PE Front White	8685 BS Snow White
0112 PE Stone Grey	1700 PE Steel Grey	K522 PE Aluminium Flash	K523 PE Platinium Disk
0540 PE Manhattan Grey	0197 SU Chinchilla Grey	6299 BS Cobalt Grey	0162 PE Graphite Grey
0564 PE Almond	7031 BS Crème	0514 PE Ivory	0515 PE Sand
7045 SU Satin Engemeine De D	5981 BS Cashmere	8533 BS Macchiato	0301 SU Cappuccino
0134 BS Sunshine	K516 SU Toffee	0132 BS Orange	7113 BS Chilli Red
K513 SU Marshmallow	K512 SU Native Pink	K514 SU Deep Sahara	K515 SU Spice Red
K518 SU Surf Blue	K517 SU Azure Blue	0125 BS Royal Blue	5994 SU Alby Blue
7063 SU Pastel Green	K097 SU Dusk Blue	7190 BS Mamba Green	9561 BS Oxide Green



K520 SU Dark Emerald

K521 SU Smoke Green 🗖 🚍 🖻 FF 2D 3D

Harmony



K533 AD Mink Arvadonna Chestnut

K534 AD Charcoal Arvadonna Chestnut


Contempo



Contempo



K541 PN Greige Tessea



K350 RT Concrete Flow



K539 PN Fossil Arosa

36



4298 SU Light Atelier

K542 PN Mocha Tessea



K084 SN Dark Artwood

K540 PN Grey Albus





4299 SU Dark Atelier



K538 PN Dovetail Arosa



K352 RT Iron Flow



K353 RT Charcoal Flow



K085 PW Light Rockford Hickory



K355 PW Platinium Grange Oak



K360 PW Vintage Harbor Oak 🗆 🗕 🗗 FF 2D 3D



K544 RW Hazel Silverjack Oak




K359 PW Brandy Castello Oak




K545 RW Vintage Silverjack Oak




K537 RW Ristretto Baroque Oak **— — — F** 2D 3D



Standard



Worktops



40



K002 FP Grey Craft Oak

white core K023 SU Venato







K544 RW Hazel Silverjack Oak

K105 FP Raw Endgrain Oak

0=00-







K545 RW Vintage Silverjack Oak





K016 SU Carbon Marine Wood











black core 0190 AF Black



black core

white core

grey core

black core













0166 UM Basalt 🗆 🖃 🖬 🕞 FF 2D 3D

K098 UM Ceramic Red

🗆 🖃 🖬 🗊 FF 2D 3D







8685 AF/BS Snow White	7045 AF/SU Satin	5981 AF/BS Cashmere	K096 AF/SU Clay Grey	6299 AF/BS Cobalt Grey	0166 AF/BS Basalt
0112 AF/PE Stone Grey	0171 AF/PE Slate Grey	0162 AF/PE Graphite Grey	0244 AF/SU Petrol	8984 AF/BS Navy Blue	0190 AF/PE Black



HPL Invisible Touch









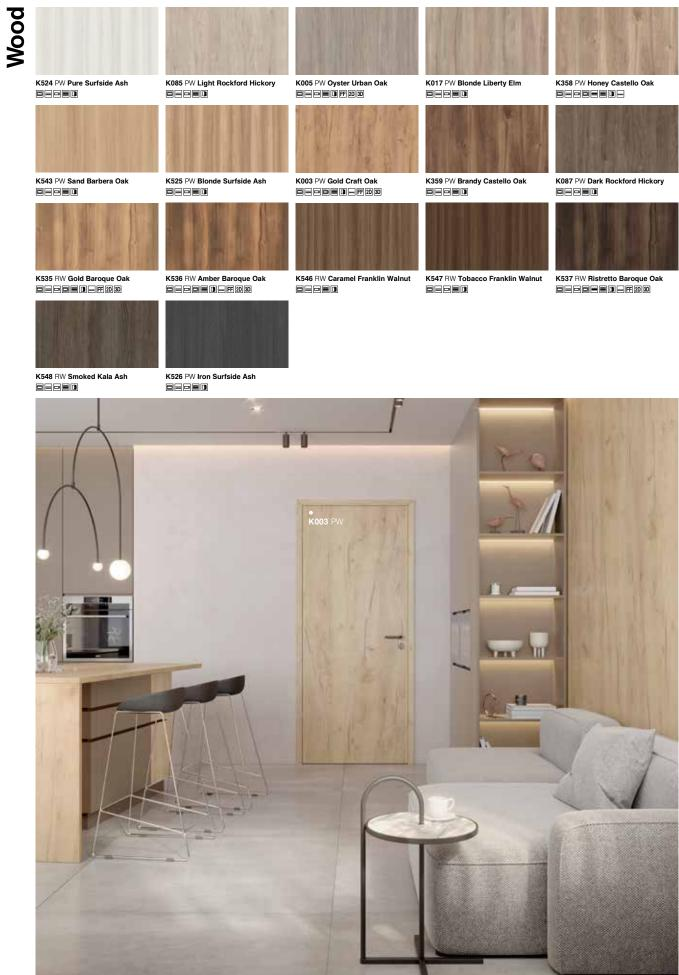


0166 AF Basalt



Door Laminates

Color					
	8681 BS Brilliant White	8685 BS Snow White	0101 BS Front White	0191 BS Cool Grey	1700 BS Steel Grey
	0112 BS Stone Grey	0197 BS Chinchilla Grey	0171 BS Slate Grey	0162 BS Graphite Grey	0164 BS Anthracite
	7045 BS Satin DKMⅅ	5981 BS Cashmere	0301 BS Cappuccino	K096 BS Clay Grey	7166 BS Latté
	7031 BS Crème	0134 BS Sunshine	K516 BS Toffee	0132 BS Orange	7113 BS Chilli Red
	K514 BS Deep Sahara	K098 BS Ceramic Red	9551 BS Oxide Red	6299 BS Cobalt Grey	7181 BS Dark Chocolate
	K518 BS Surf Blue	K517 BS Azure Blue	0125 BS Royal Blue	5994 BS Alby Blue	8984 BS Navy Blue
	7190 BS Mamba Green	9561 BS Oxide Green	K520 BS Dark Emerald	0166 BS Basalt	0190 BS Black
ch			• 0162 AF	0	
ou					
еТ	8685 AF Snow White	0162 AF Graphite Grey			
Invisible	6685 AF Snow White DMM & DMM & 0190 AF Black			• 0162 BS	















Number	Texture	Decor Name	Pictograms	Number	Texture
0101	BS; PE	Front White		8681	SU
0110	SM	White		8685	AF; AG; AM; BS; N RS; SU
0112	AF; AG; AM; BS; HG PE; UM	Stone Grey		8921	BS
0125	BS	Royal Blue		8953	SU
0132	BS	Orange		8984	BS
0134	BS	Sunshine		8995	SN
0162	AF; BS; PE	Graphite Grey		9551	BS
0164	AG; AM; BS; HG; PE; UM	Anthracite		9561	BS
0166	AF; BS; UM	Basalt	D - D - F 2D 3D	9614	BS
0171	AF; BS; HG; MG; PE; UM	Slate Grey		9763	BS
0190	AF; AG; AM; BS; HG MG; PE; SL; UM	Black		AL01	
0191	BS; MG; SU	Cool Grey		AL03	
0197	BS; SU	Chinchilla Grey		AL04	
0244	AF; SU	Petrol	E = FF 2D 3D	AL05	
0301	BS; SU	Cappuccino		AL06	
0344	BS	Cherry		AL08	
0375	BS	Maple		K001	PW
0381	BS	Classic Beech		K002	
	-				FP; PW
0514	AG; PE	Ivory		K003	FP; PW
0515	PE	Sand		K004	PW
0522	PE	Beige		K005	PW
0540	PE	Manhattan Grey		K006	PW
0564	HG; PE; UM	Almond		K007	PW
0729	BS	Walnut		K008	PW
0854	BS	Wenge		K009	PW
1700	BS; PE	Steel Grey		K010	SN
1715	BS	Birch		K012	SU
1912	BS	Alder		K013	SU
3025	SN	Light Vintage Oak		K015	PW
4298	SU; UE	Light Atelier		K016	PW; SU
4299	SU; UE	Dark Atelier		K017	PW
5194	SN	Oxide Vintage Oak		K018	PW
5500	SU	Natural Noble Elm		K019	PW
5501	SN	Slavonia Oak		K020	PW
5527	SN; FP	Stone Oak		K021	SN
5529	SN	Oregon		K022	SN
5981	AF; BS; HG; MG; UN	Cashmere		K023	SU; SQ
5982	BS	Mussel		K028	SU
5994	BS; SU; UM	Alby Blue		K029	SU
6299	AF; AM; BS; HG; UM	Cobalt Grey		K030	SU
7031	BS	Crème		K076	PW
7045	AF; AG; AM; BS; HG			K078	PW
7063	MG; RS; SU; UM SU	Pastel Green		K079	PW
7113	BS	Chilli Red		K080	PW
7166	BS; HG; UM	Latté		K081	PW
7181	BS 85	Dark Chocolate		K082	PW
	-				
7190	BS	Mamba Green		K083	SN
7648	SN	Vintage Wenge		K084	SN
8100	SM	Pearl White		K085	PW
8431	SN	Fine Oak		K086	PW
8533	BS	Macchiato		K087	PW
8548	SN	Fineline Mocca		K088	PW

numper	Texture	Decor Name	Pictograms
8681	SU	Brilliant White	
8685	AF; AG; AM; BS; MG RS; SU	Snow White	
8921	BS	Ferrara Oak	
8953	SU	Tiepolo Walnut	
8984	BS	Navy Blue	
8995	SN	Coco Bolo	
9551	BS	Oxide Red	
9561	BS	Oxide Green	
9614	BS	Alpine Walnut	
9763	BS	Louisiana Wenge	
AL01		Brushed Aluminium	
AL03		Brushed Inox	
AL04		Brushed Gold	
AL05		Brushed Copper	
AL06		Brushed Bronze	
AL08		Brushed Titan	M
K001	PW	White Craft Oak	
K002	FP; PW	Grey Craft Oak	
K003	FP; PW	Gold Craft Oak	=== D = 1 =F2030
K004	PW	Tobacco Craft Oak	
K005	PW	Oyster Urban Oak	🗖 🖃 🗐 🖬 🗊 FF 2D 3D
K006	PW	Amber Urban Oak	0=0
K007	PW	Coffee Urban Oak	
K008	PW	Light Select Walnut	
K009	PW	Dark Select Walnut	
K010	SN	White Loft Pine	
K012	SU	Pearl Artisan Beech	
K013	SU	Sand Artisan Beech	2200
K015	PW	Vintage Marine Wood	
K016	PW; SU	Carbon Marine Wood	
K017	PW	Blonde Liberty Elm	
K018	PW	Smoked Liberty Elm	
K019	PW	Silver Liberty Elm	
K020	PW	Fireside Select Walnut	
K021	SN	Barley Blackwood	
K022	SN	Satin Blackwood	
K023	SU; SQ	Venato	
K028	SU	Portland	
K029	SU	Linen Block Wood	
K030	SU	Java Block Wood	
K076	PW	Sand Expressive Oak	= F F 2 3
K078	PW	Dark Riverside Cherry	
K079	PW	Grey Clubhouse Oak	
K080	PW	White Coastland Oak	
K081	PW	Satin Coastland Oak	
K082	PW	Bourbon Oak	
K083	SN	Light Artwood	
K084	SN	Dark Artwood	
K085	PW	Light Rockford Hickory	
K086	PW	Natural Rockford Hickory	
		·	
K087	PW	Dark Rockford Hickory	

Numbe	r Texture	Decor Name	Pictograms	Number	Texture
K089	PW	Grey Nordic Wood	= - F 20 30	K513	SU
K090	PW	Bronze Expressive Oak		K514	BS; SU
K091	FP	Light Porterhouse Oak		K515	SU
K092	FP	Dark Porterhouse Oak		K516	BS; SU
K093	SL	Grey Emperador Marble	e ====	K517	BS; SU
K095	SU	Light Terrazzo Marble		K518	BS; SU
K096	AF; BS; SU	Clay Grey		K519	SU
K097	SU; UM	Dusk Blue	■ ■ F 20 30	K520	BS; SU
K098	BS; SU; UM	Ceramic Red	D D F 20 30	K521	SU; UM
K105	FP; PW	Raw Endgrain Oak		K522	PE
K107	FP; PW	Elegance Endgrain Oak		K523	PE
K200	RS	Light Grey Concrete		K524	PW; SN
K201	RS	Dark Grey Concrete		K525	PW; SN
K203	PE	Anthracite Granite		K526	PW; SN
K204	PE	Classic Granite		K527	HU
K205	RS	Black Concrete		K528	HU
K206	PE	Porterhouse Walnut		K529	HU
K207	RS	Grey Galaxy		K530	HU
K209	RS	Crema Limestone		K531	AD
K210	PE	Black Flint		K532	AD
K212	PA	Beige Royal Marble		K533	AD
K213	RS	Dark Tivoli		K534	AD
K214	RS	Light Tivoli		K535	RW
K215	BS	White Dunes		K536	RW
K217	GG; GM	White Andromeda		K537	RW
K218	GG; GM	Black Andromeda		K538	PH; PN
K349	RT	Silk Flow		K530	PH; PN
K349 K350	RT	Concrete Flow		K539 K540	PN
				K540	PN
K351	RT	Rusty Flow			
K352	RT	Iron Flow		K542 K543	PN PW; SN
K353	RT	Charcoal Flow			
K354	PW	Colonial Grange Oak		K544	RW
K355	PW	Platinium Grange Oak		K545	RW
K356	PW	Sand Grange Oak		K546	RW
K357	PW	Greige Castello Oak		K547	RW
K358	PW	Honey Castello Oak		K548	RW
K359	PW	Brandy Castello Oak		K549	SL
K360	PW	Vintage Harbor Oak		K550	SL
K361	PW	Gold Harbor Oak		K551	SU
K365	FP; PW	Coast Evoke Oak		K552	SU
K366	PW	Fossil Evoke Oak		K553	SU
K367	PH	Cream Navona		K554	HU
K368	PH	Grey Atlantic Marble		K594	SU
K369	PH	Cloud Nebula		K595	SU
K512	SU	Native Pink			
	MF BOARDS TF		WORKTOPS ROUND EDGE	E HF	۲L
			WORKTOPS		
MG	AIRROR GLOSS		SQUARE EDGE		DOR LAM
AG A	ACRYLIC GLOSS		WORKTOPS		lDF
			SLIM LINE		
AM A	ACRYLIC MATT		COMPACT INTERIOR		GEBAND
_					

	Texture SU BS; SU	Decor Name Marshmallow	Pictograms ————
, , ,		ivial StittallOW	
;		Deep Sahara	
,	SU SU		
		Spice Red Toffee	
,	BS; SU		
	BS; SU	Azure Blue	
) 	BS; SU		
	SU	Mouse Grey Dark Emerald	
	BS; SU	Smoke Green	
	SU; UM		
	PE	Aluminium Flash	
5	PE	Platinium Disk	
	PW; SN	Pure Surfside Ash	
i	PW; SN	Blonde Surfside Ash	
i	PW; SN	Iron Surfside Ash	
	HU	Biscotti Hudson Oak	
}	HU	Cashmere Hudson Oak	
)	HU	Gold Hudson Oak	
)	HU	Amaretto Hudson Oak	
	AD	Stone Arvadonna Chestnut	
2	AD	Flamed Arvadonna Chestnut	
1	AD	Mink Arvadonna Chestnut	
ļ	AD	Charcoal Arvadonna Chestnut	
6	RW	Gold Baroque Oak	
6	RW	Amber Baroque Oak	
,	RW	Ristretto Baroque Oak	F 2030
1	PH; PN	Dovetail Arosa	
)	PH; PN	Fossil Arosa	
)	PN	Grey Albus	
	PN	Greige Tessea	
2	PN	Mocha Tessea	
•	PW; SN	Sand Barbera Oak	
Ļ	RW	Hazel Silverjack Oak	
1	RW	Vintage Silverjack Oak	
;	RW	Caramel Franklin Walnut	
,	RW	Tobacco Franklin Walnut	
	RW	Smoked Kala Ash	
)	SL	Sand Venera	
)	SL	Dove Venera	= = =
	SU	Calacatta Olympus	
2	SU	White Iceberg Marble	
;	SU	Galaxus	
Ļ	HU	Chocolate Hudson Oak	
	SU	Breccia Vivaldo	
	SU	Pietra Belvedere	

DOOR LAMINATES

FF FINISH FOIL 2D 2D FOIL 3D 3D FOIL METAL

EDGEBANDING

Color Matches

Number	Decor Name	RAL	NCS	PMS	Number	Decor Name	RAL	NCS	PMS
0101	Front White	9010	S 0502-G50Y	-	7063	Pastel Green	-	S 1505-G	441 C
0110	White	9016	S 0500-N	-	7113	Chilli Red	3020	S 1085-Y85R	1795 C
0112	Stone Grey	7047	S 2000-N	-	7166	Latté	7006	-	7531 C
0125	Royal Blue	5005	S 3060-R90B	7685 C	7181	Dark Chocolate	-	S 7502-R	412 C
0132	Orange	2000	S 0585-Y40R	158 C	7190	Mamba Green	-	S 0580-G30Y	368 C
0134	Sunshine	-	S 0560-Y10R	136 C	8100	Pearl White	9016	S 0300-N	-
0162	Graphite Grey	7015	S 6500-N	Cool Grey 10 C	8533	Macchiato	-	S 3010-Y40R	4745 C
0164	Anthracite	7043	S 7502-G	Cool Grey 11 C	8681	Brilliant White	-	S 0505-R70B	-
0166	Basalt	7022	S 7500-N	447 C	8685	Snow White	9016	S 0500-N	-
0171	Slate Grey	7037	S 4500-N	Cool Grey 8 C	8984	Navy Blue	5011	S 7020-R80B	533 C
0190	Black	9004	S 8502-B	Process Black C	9551	Oxide Red	3011	S 4550-Y90R	7610 C
0191	Cool Grey	7035	S 1502-G	427 C	9561	Oxide Green	6029	S 3060-G10Y	349 C
0197	Chinchilla Grey	-	S 3000-N	Warm Grey 6 C	K096	Clay Grey	-	S 4005-Y20R	7530 C
0244	Petrol	-	S 6020-B30G	-	K097	Dusk Blue	-	S 4010-B50G	5497 C
0301	Cappuccino	1019	S 4010-Y30R	7530 C	K098	Ceramic Red	-	S 4050-Y70R	7600 C
0514	lvory	-	S 0505-Y20R	-	K512	Native Pink	-	S 2020-Y80R	-
0515	Sand	-	S 1010-Y30R	-	K513	Marshmallow	-	S 0520-R20B	-
0522	Beige	-	S 1005-Y20R	-	K514	Deep Sahara	-	S 4030-Y60R	-
0540	Manhattan Grey	-	S 2500-N	-	K515	Spice Red	-	S 6030-R20B	7644 C
0564	Almond	9001	S 0601-Y21R	-	K516	Toffee	-	-	7509 C
1700	Steel Grey	-	S 2005-R80B	Cool Grey 5 C	K517	Azure Blue	260 60 35	S 1555-R80B	659 C
5981	Cashmere	080 80 05	S 2005-Y60R	7528 C	K518	Surf Blue	240 80 15	S 1020-R90B	543 C
5982	Mussel	1013	S1005-Y20R	7500 C	K519	Mouse Grey	7040	S 4000-N	Cool Grey 7 C
5994	Alby Blue	-	S 6010-R90B	5405 C	K520	Dark Emerald	6004	S 7010-B70G	5477 C
6299	Cobalt Grey	7039	S 6502-Y	417 C	K521	Smoke Green	130 40 10	S 6005-G20Y	4182 C
7031	Crème	-	S 0804-Y10R	-	K522	Aluminium Flash	-	-	-
7045	Satin	-	-	7527 C	K523	Platinium Disk	-	-	-

The color system codes RAL, NCS and PMS (Pantone) represent the closest match to the decor and should be used as guideline only.





Find all you need about availability, sizes, technical details, and more by checking out the link: www.kronospan.com/stock

See It for Yourself



DISCLAIMER

The information contained in this promotional material is for illustration and informational purposes only and is subject to change. Statements, figures, calculations, plans, images and representations are indicative only. Images may include sketches and computer generated images. The information contained in this material is a guide only and does not constitute an offer, inducement, representation, warranty or contract. Colors used in this promotional material and insamples may differ from the colors of products to be supplied. Customers and third parties must have a professional adviser inform them about (the sublist for all desired applications. Although every reasonable effort is made to present current and accurate information provided. The use of the information is and to present derived from the information provided. The use of the information is at the other party's risk and responsibility. Accordingly, any other party should confirm the accuracy and completeness of the information before making any decision related to any services, products or other matters decribed in this material. All intellectual property rights and other rights regarding the content of this material (including copyright, trademarks, designs, text and photographs) are owned by Kronoplus Limited.

www.kronospan.com







Kronodesign[®] Mobile App ^{NEW FEATURES}





Creativity at your fingertips Our mobile app provides the tools to simplify your work: Perspective Layouts, Scanning functions, Dealers search, Decors combinations, and much more.

